

**Green Products** 

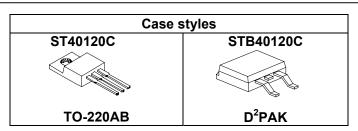
# ST40120C/STB40120C SCHOTTKY RECTIFIER

#### **Applications:**

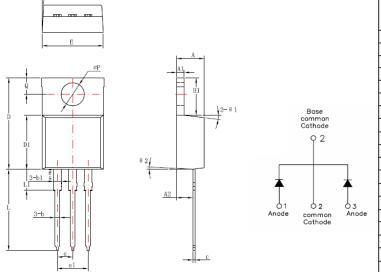
- Switching power supply
- Converters
- Free-Wheeling diodes
- Reverse battery protection

#### Features:

- 150 °C T<sub>J</sub> operation
- Center tap configuration
- Ultralow forward voltage drop
- High purity, high temperature epoxy encapsulation for enhanced mechanical strength and moisture resistance
- High frequency operation
- . Guard ring for enhanced ruggedness and long term reliability
- This is a Pb Free Device
- All SMC parts are traceable to the wafer lot
- Additional testing can be offered upon request



**Mechanical Dimensions: In mm** 



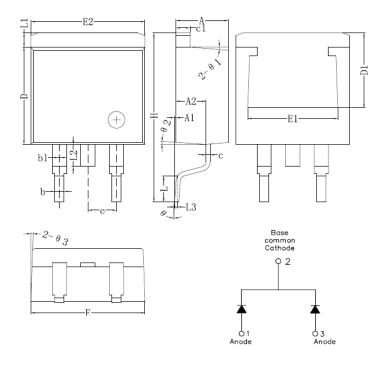
	Dimensions in			
Symbol		millimeters		
	Min	Typical	Max	
Α	4.42	4.57	4.72	
A1	1.17	1.27	1.37	
A2	2.59	2.69	2.89	
b	0.71	0.81	0.96	
b1		1.27		
С	0.36	0.38	0.61	
D	14.94	15.24	15.54	
D1	8.85	9.00	9.15	
Е	10.01	10.16	10.31	
e		2.54		
e1		5.06		
H1	6.04	6.24	6.44	
L	12.7	13.56	13.78	
L1		3.5		
ΦР	3.74	3.84	4.04	
Q	2.54	2.74	2.94	
Θ1		7°		
Θ2		3°		
Θ3		4°		

**TO-220AB** 

- China Germany Korea Singapore United States
  - http://www.smc-diodes.comsales@ smc-diodes.com



**Green Products** 



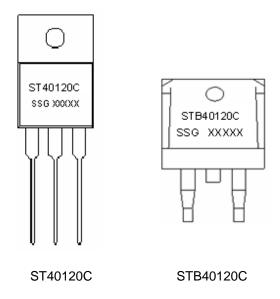
Symbol	Dimensions in millimeters			
J	Min.	Typical	Max.	
Α	4.55	4.70	4.85	
A1	0	0.10	0.25	
A2	2.59	2.69	2.89	
b	0.71	0.81	0.96	
b1		1.27		
С	0.36	0.38	0.61	
c1	1.17	1.27	1.37	
D	8.55	8.70	8.85	
D1	6.40			
E	10.01	10.16	10.31	
E1	7.6			
E2	9.98	10.08	10.18	
е		2.54		
Н	14.6	15.1	15.6	
L	2.00	2.30	2.70	
L1	1.17	1.27	1.40	
L2			2.20	
L3		0.25BSC		
е	0	-	8°	
e1		5°		
e2		4°		
e3		4°		

 $D^2PAK$ 



**Green Products** 

## **Marking Diagram:**



Where XXXXX is YYWWL

ST = Device Type B = Package type

40 = Forward Current (40A) 120 = Reverse Voltage (120V)

C = Configuration

 SSG
 = SSG

 YY
 = Year

 WW
 = Week

 L
 = Lot Number

Cautions: Molding resin

Epoxy resin UL:94V-0

## **Ordering Information:**

Device	Package	Shipping
ST40120C	TO-220AB(Pb-Free)	50pcs / tube
STB40120C	D² PAK(Pb-Free)	800pcs / reel

For information on tape and reel specifications, including part orientation and tape sizes, please refer to our Tape and Reel Packaging Specification.

## **Maximum Ratings:**

Characteristics	Symbol	Condition	Max.	Units
Peak Inverse Voltage	$V_{RWM}$	-	120	V
Average Forward Current	I <sub>F(AV)</sub>	50% duty cycle @T <sub>C</sub> = 100°C, rectangular wave form	40	Α
Peak One Cycle Non-Repetitive Surge Current (per leg)	I <sub>FSM</sub>	8.3 ms, half Sine pulse	250	A

• China - Germany - Korea - Singapore - United States •

http://www.smc-diodes.comsales@ smc-diodes.com



Green Products

### **Electrical Characteristics:**

Characteristics	Symbol	Condition	Тур.	Max.	Units
Forward Voltage Drop		@ 5A, Pulse, T <sub>J</sub> = 25 °C	0.50	-	
(per leg) *	$V_{F1}$	@ 10A, Pulse, T <sub>J</sub> = 25 °C	0.64	-	V
		@ 20A, Pulse, T <sub>J</sub> = 25 °C	0.87	0.97	
		@ 5A, Pulse, T <sub>J</sub> = 125 °C	0.46	-	
	$V_{F2}$	@ 10A, Pulse, T <sub>J</sub> = 125 °C	0.57	-	V
		@ 20A, Pulse, T <sub>J</sub> = 125 °C	0.68	0.76	
Reverse Current (per leg)*	1	$@V_R = rated V_R$	33	500	uA
	I <sub>R1</sub>	T <sub>J</sub> = 25 °C	33	500	uA
	1	$@V_R = rated V_R$	6	45	mA
	I <sub>R2</sub>	T <sub>J</sub> = 125 °C	O	45	IIIA
Junction Capacitance	$C_{T}$	$@V_R = 5V, T_C = 25  ^{\circ}C$	608		pF
(per leg)	ΟT	f <sub>SIG</sub> = 1MHz	000	-	РΓ

<sup>\*</sup> Pulse Width < 300µs, Duty Cycle <2%

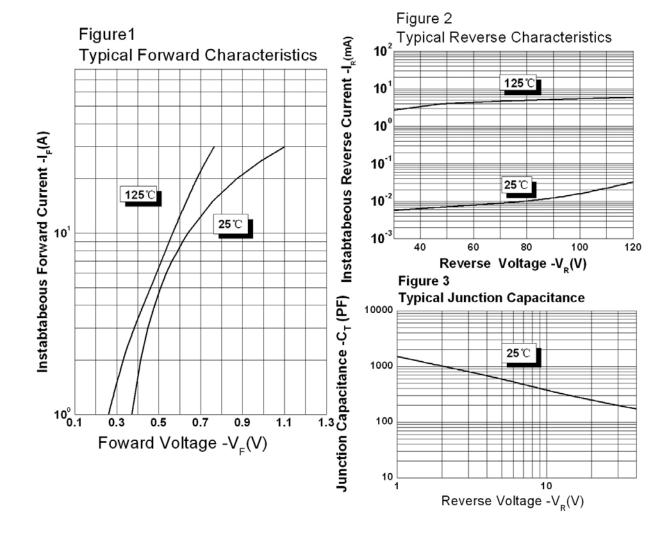
# **Thermal-Mechanical Specifications:**

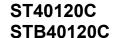
Characteristics	Symbol	Condition	Specification	Units
Junction Temperature	$T_J$	-	-55 to +150	°C
Storage Temperature	T <sub>stg</sub>	-	-55 to +150	°C
Maximum Thermal				
Resistance Junction to	$R_{\theta JC}$	DC operation	1.8	°C/W
Case(per leg)				
Approximate Weight	wt	-	2/1.85	g
Case Style		TO-220AB/ D <sup>2</sup> PAK		

<sup>•</sup> http://www.smc-diodes.com - sales@ smc-diodes.com •



**Green Products** 







Green Products

#### DISCLAIMER:

- 1- The information given herein, including the specifications and dimensions, is subject to change without prior notice to improve product characteristics. Before ordering, purchasers are advised to contact the SMC Sangdest Microelectronics (Nanjing) Co., Ltd sales department for the latest version of the datasheet(s).
- 2- In cases where extremely high reliability is required (such as use in nuclear power control, aerospace and aviation, traffic equipment, medical equipment, and safety equipment), safety should be ensured by using semiconductor devices that feature assured safety or by means of users' fail-safe precautions or other arrangement.
- 3- In no event shall SMC Sangdest Microelectronics (Nanjing) Co., Ltd be liable for any damages that may result from an accident or any other cause during operation of the user's units according to the datasheet(s). SMC Sangdest Microelectronics (Nanjing) Co., Ltd assumes no responsibility for any intellectual property claims or any other problems that may result from applications of information, products or circuits described in the datasheets.
- 4- In no event shall SMC Sangdest Microelectronics (Nanjing) Co., Ltd be liable for any failure in a semiconductor device or any secondary damage resulting from use at a value exceeding the absolute maximum rating.
- 5- No license is granted by the datasheet(s) under any patents or other rights of any third party or SMC Sangdest Microelectronics (Nanjing) Co., Ltd.
- 6- The datasheet(s) may not be reproduced or duplicated, in any form, in whole or part, without the expressed written permission of SMC Sangdest Microelectronics (Nanjing) Co., Ltd.
- 7- The products (technologies) described in the datasheet(s) are not to be provided to any party whose purpose in their application will hinder maintenance of international peace and safety nor are they to be applied to that purpose by their direct purchasers or any third party. When exporting these products (technologies), the necessary procedures are to be taken in accordance with related laws and regulations..